

75mm Rigidline™

LENGTH 2200mm | TOP THICKNESS 6mm

FINISHES

Galvanised Steel





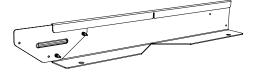
Steel plate thickness 1.6mm

SOLD AS SET INCLUDING





ADDITIONAL ACCESSORIES



straight curve

Installation guide 75mm Rigidline™



PREPARATIONS

Level the base before you start; compacting the base is recommended. This product can be used on a sandy base as well as on compacted roadbase.

CORNERS

Standard corners are available for purchase*, but you can choose to make your own. Simply cut away a V in the shoulder foot (at least 120 degrees) to allow a space to bend into by hand.

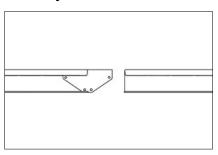
REQUIRED FIXINGS

- 2 x Tek Screws (12G x 16mm) or
- 2 x pop rivets (4mm shaft)

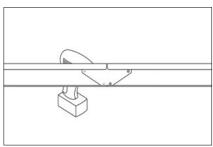
TIP

- Point the feet inward if infilling with crush or stone for a path. Compacting the fill then increases the strength of the edge.
- O Position whole run first before fixing in place, starting from one end.

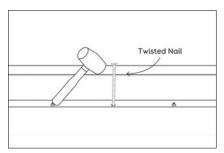
STEP 1 - JOIN



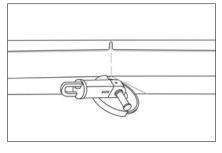
STEP 2 - SCREW (OR RIVET)

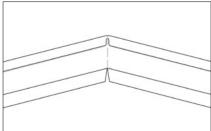


STEP 3 - FIX



MAKE CORNER - NOTCH/SCORE WITH GRINDER





PRE-MADE CORNER*

